

# 22-23 Climate Survey for Students

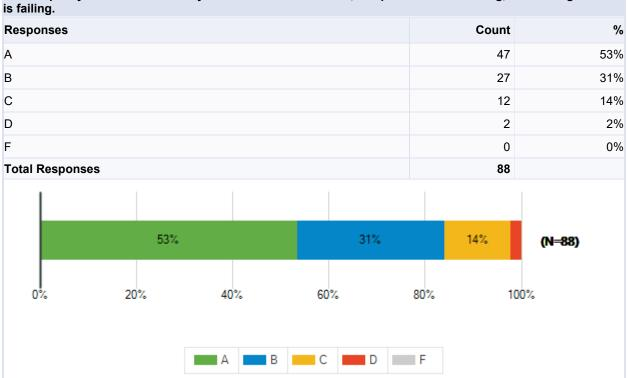
**Survey Results** 

#### **Lindsey Elementary**

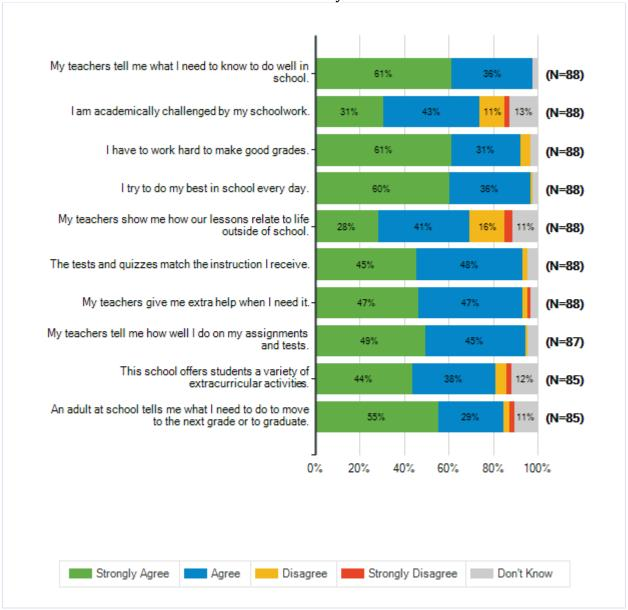
Lamar Consolidated ISD February 1 - March 21, 2023



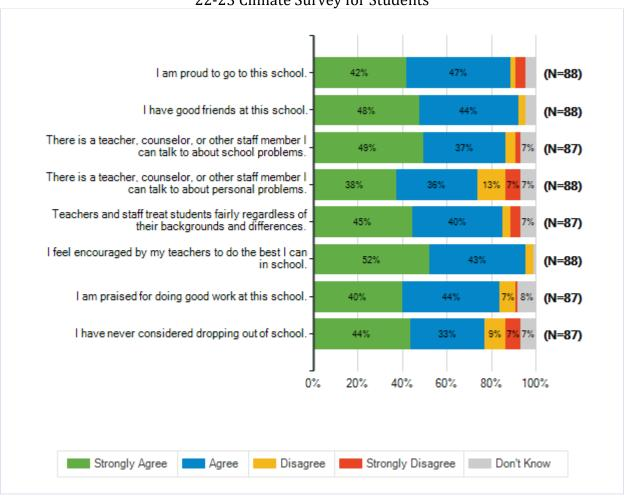
Students receive grades of A, B, C, D or F to report the quality of their work. What grade would you give the overall quality of the education at your school? On this scale, A represents outstanding, C is average and F is failing.



&r	bsp						
Ho	w strongly do you agree or d	lisagree wit	h each of th	e following sta	atements?		
		Strongly Agree	Agree	Disagree	Strongly Disagree	Don't Know	Total Responses
	My teachers tell me what I	54	32	0	0	2	
(a)	need to know to do well in school.	61%	36%	0%	0%	2%	88
	Lam academically shallonged	27	38	10	2	11	
(b)	I am academically challenged by my schoolwork.	31%	43%	11%	2%	13%	88
	I have to want hand to make	54	27	4	0	3	
(c)	I have to work hard to make good grades.	61%	31%	5%	0%	3%	88
	I true to do mue boot in cobool	53	32	1	0	2	
(d)	I try to do my best in school every day.	60%	36%	1%	0%	2%	88
	My teachers show me how	25	36	14	3	10	
(e)	our lessons relate to life outside of school.	28%	41%	16%	3%	11%	88
	The tests and guizzes match	40	42	2	0	4	
(f)	The tests and quizzes match the instruction I receive.	45%	48%	2%	0%	5%	88
	Musta a have give was auton	41	41	2	1	3	
(g)	My teachers give me extra help when I need it.	47%	47%	2%	1%	3%	88
	My teachers tell me how well	43	39	1	0	4	
(h)	I do on my assignments and tests.	49%	45%	1%	0%	5%	87
	This school offers students a	37	32	4	2	10	
(i)	variety of extracurricular activities.	44%	38%	5%	2%	12%	85
	An adult at school tells me	47	25	2	2	9	
(j)	what I need to do to move to the next grade or to graduate.	55%	29%	2%	2%	11%	85



&r	ıbsp						
Но	w strongly do you agree or d	isagree wit	h each of th	e following sta	atements?		
		Strongly Agree	Agree	Disagree	Strongly Disagree	Don't Know	Total Responses
	Lam proud to go to this	37	41	2	4	4	
(a)	I am proud to go to this school.	42%	47%	2%	5%	5%	88
	I have good friends at this	42	39	3	0	4	
(b)	school.	48%	44%	3%	0%	5%	88
	There is a teacher, counselor,	43	32	4	2	6	
(c)	or other staff member I can talk to about school problems.	49%	37%	5%	2%	7%	87
	There is a teacher, counselor,	33	32	11	6	6	
(d)	or other staff member I can talk to about personal problems.	38%	36%	13%	7%	7%	88
	Teachers and staff treat	39	35	3	4	6	
(e)	students fairly regardless of their backgrounds and differences.	45%	40%	3%	5%	7%	87
	I feel encouraged by my	46	38	3	0	1	
(f)	teachers to do the best I can in school.	52%	43%	3%	0%	1%	88
	li d f di d	35	38	6	1	7	
(g)	I am praised for doing good work at this school.	40%	44%	7%	1%	8%	87
	I have never considered	38	29	8	6	6	
(h)	dropping out of school.	44%	33%	9%	7%	7%	87

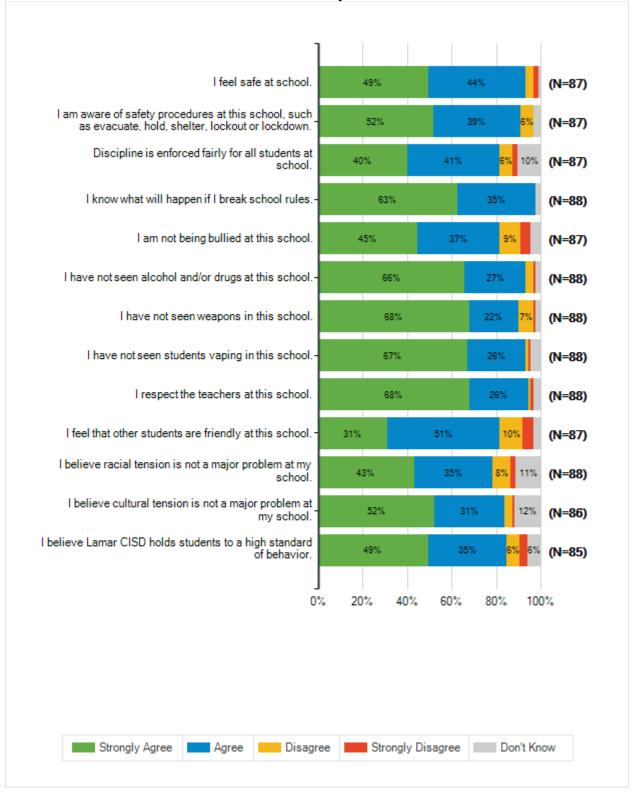


H	ow strongly do you agree or d	lisagree wit	h each of the	following st	atements?		
		Strongly Agree	Agree	Disagree	Strongly Disagree	Don't Know	Total Response
	I receive support that	24	46	4	3	11	
a)	addresses my individual needs.	27%	52%	5%	3%	13%	88
	I receive the support I need to	44	33	3	1	7	
b)	prepare for the next grade level/life after high school.	50%	38%	3%	1%	8%	88
		35	45	2	1	3	
c)	My teacher(s) is/are available when needed.	41%	52%	2%	1%	3%	86
		23	41	9	3	11	
d)	I adapt to changes easily.	26%	47%	10%	3%	13%	87
		25	42	8	5	8	
e)	I handle frustrations well.	28%	48%	9%	6%	9%	88
	I can complete all my	27	42	12	1	6	
f)	assignments in a timely manner.	31%	48%	14%	1%	7%	88
	I receive support that addres	ses my indiv	idual needs	27%	52%	13%	(N=88)
	I receive the support I ne grade le	ed to prepare evel/life after	for the next high school.	50%	38	8%	(N=88)
	My teacher(s) is/ar	e available w	hen needed	41%	52%		(N=86)
	1	adapt to cha	nges easily	26%	47%	10% 13% (	(N=87)
		l handle frust	rations well	28%	48%	9% <mark>6%</mark> 9% (	(N=88)
	I can complete all my assign	ments in a tim	nely manner.	31%	48%	14% 7%	(N=88)
			0%	20% 4	40% 60%	80% 100%	;
	Strongly Agree	Agree	Disagre	e Strong	gly Disagree	Don't Knov	и

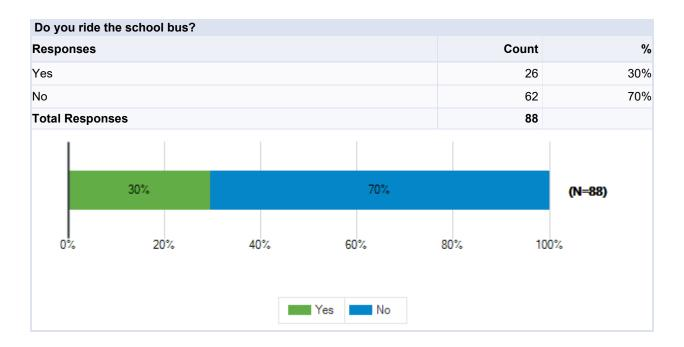
&r									
How strongly do you agree or disagree with each of the following statements?									
		Strongly Agree	Agree	Disagree	Strongly Disagree	Don't Know	Total Responses		
	A principal, teacher, guidance counselor, or college &	0	0	0	0	0			
(a)	) career facilitator has given me advice on how to apply for scholarships.	0%	0%	0%	0%	0%	0		
	A principal, teacher, guidance counselor, or college & career facilitator has given	0	0	0	0	0			
(b)		0%	0%	0%	0%	0%	0		
	A principal, teacher, guidance counselor, or college &	0	0	0	0	0			
(c)	career facilitator has explored post-high school career and education paths with me.	0%	0%	0%	0%	0%	0		
	TI	here were n	o response	es to this qu	estion.				

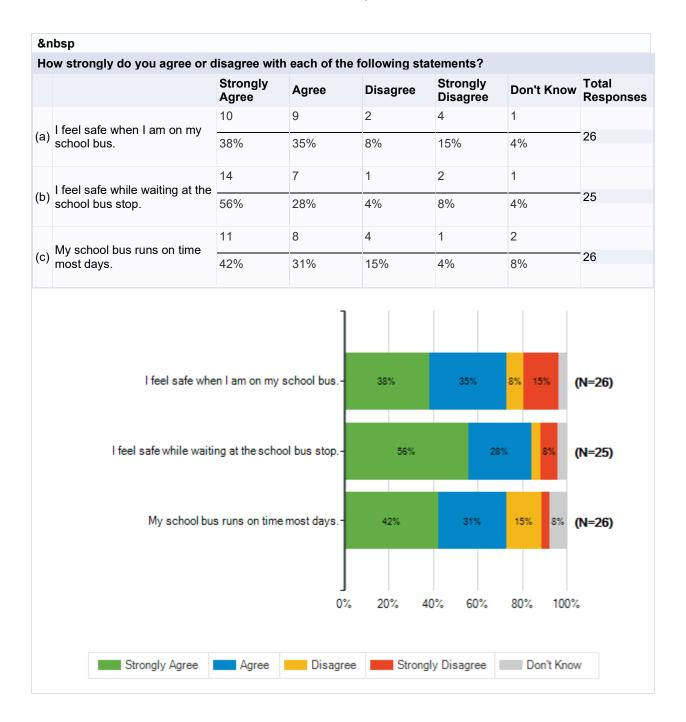
		Strongly Agree	Agree	Disagree	Strongly Disagree	Don't Know	Total Responses
	My paranta/guardiana aak ma	49	35	1	1	2	
a)	My parents/guardians ask me about my day at school.	56%	40%	1%	1%	2%	88
	My parents/guardians	27	37	15	4	4	
၁)	participate in school activities with me.	31%	43%	17%	5%	5%	87
	My parents/guardians	37	34	6	0	10	
3)	communicate with my teachers about how I am doing in school.	43%	39%	7%	0%	11%	87
	My parents/guardians or	50	31	3	1	3	
(k	other family members help me with my homework if I ask.	57%	35%	3%	1%	3%	88
	My parents/guardians ask me	e about my da	ay at school	56%		40%	N=88)
	My parents/guardians ask me	e about my da	av at school	56%		40%	N=88)
							N=88)
	My parents/guardians ask me My parents/guardians parti			56% 31%	43%		N=88) N=87)
	My parents/guardians parti	cipate in scho	ool activities with me. my teachers		43%	17%	
	My parents/guardians partion  My parents/guardians commabout i	cipate in scho unicate with how I am doir	ool activities with me. my teachers ng in school. pers help me	31%		17% ( 7% 11% (	N=87)
	My parents/guardians partion  My parents/guardians commabout i	cipate in scho unicate with how I am doir family memb	ool activities with me. my teachers ng in school. pers help me	31% 43%		17% ( 7% 11% (	N=87) N=87)
	My parents/guardians partion  My parents/guardians commabout i	cipate in scho unicate with how I am doir family memb	ool activities with me. my teachers ng in school. pers help me	31% 43% 57%		17% ( 7% 11% (	N=87) N=87) N=88)

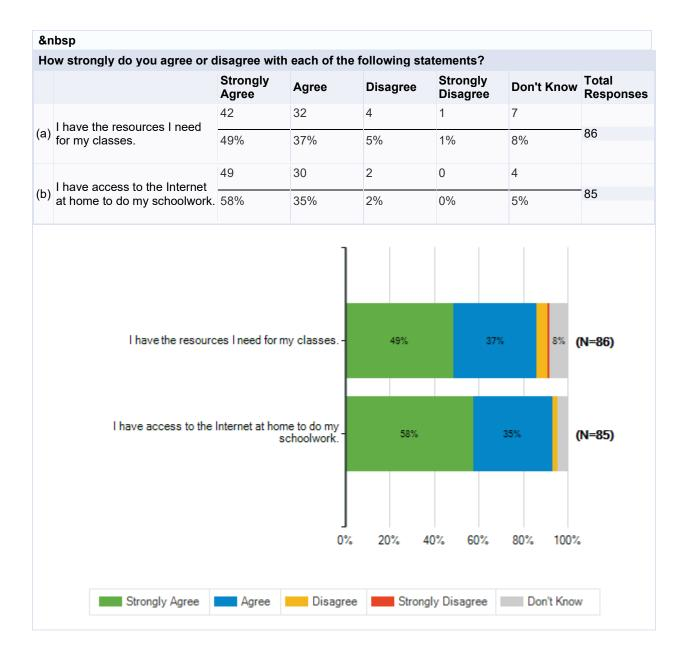
	bsp		£ 41-	- <b>6</b> -11	.4		
но	w strongly do you agree or d	Strongly Agree	Agree	Disagree	Strongly Disagree	Don't Know	Total Responses
		43	38	3	2	1	
(a)	I feel safe at school.	49%	44%	3%	2%	1%	87
	procedures at this school	45	34	5	0	3	
(b)		52%	39%	6%	0%	3%	87
		35	36	5	2	9	
(c)	Discipline is enforced fairly for all students at school.	40%	41%	6%	2%	10%	87
		55	31	0	0	2	
(d)	I know what will happen if I break school rules.	63%	35%	0%	0%	2%	88
	I am not being bullied at this	39	32	8	4	4	
(e)	school.	45%	37%	9%	5%	5%	87
	I have not seen alcohol	58	24	3	1	2	
(f)	and/or drugs at this school.	66%	27%	3%	1%	2%	88
	I have not seen weapons in	60	19	6	1	2	
(g)	this school.	68%	22%	7%	1%	2%	88
	I have not seen students	59	23	1	1	4	
(h)	vaping in this school.	67%	26%	1%	1%	5%	88
	I reconcet the teachers at this	60	23	1	1	3	
(i)	I respect the teachers at this school.	68%	26%	1%	1%	3%	88
		27	44	9	4	3	
(j)	I feel that other students are friendly at this school.	31%	51%	10%	5%	3%	87
	I believe racial tension is not	38	31	7	2	10	
(k)	a major problem at my school.	43%	35%	8%	2%	11%	88
	I believe cultural tension is	45	27	3	1	10	
(I)	not a major problem at my school.	52%	31%	3%	1%	12%	86
	I believe Lamar CISD holds	42	30	5	3	5	
(m)	students to a high standard of behavior.	49%	35%	6%	4%	6%	85

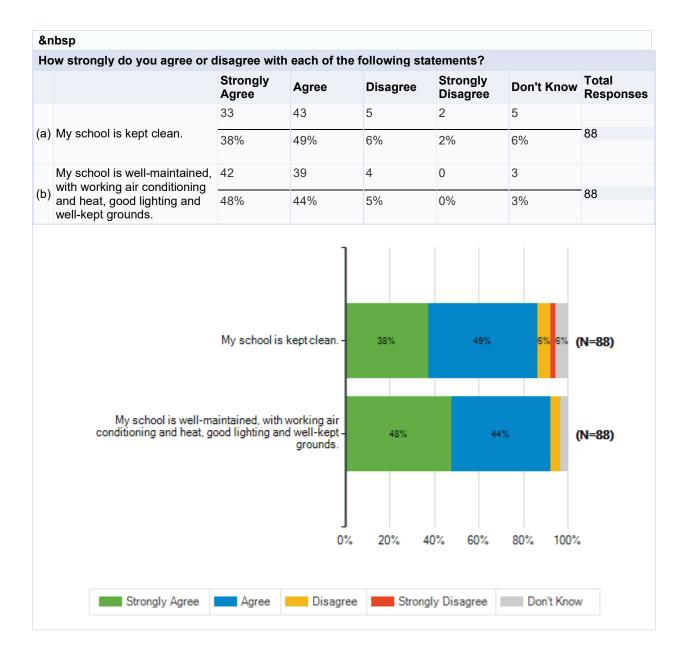


	lllying	Strongly	Agree	Disagree	Strongly	Don't Know	Total
		Agree	-		Disagree		Responses
٠,	If I tell a teacher or other adult that someone is bullying me,		30	6	2	4	87
1)	that someone is builying me, that person will do something to help.	52%	34%	7%	2%	5%	01
	Students here make it clear	33	31	15	1	8	
)	that bullying is not tolerated.	38%	35%	17%	1%	9%	88
		52	25	3	1	6	
c)	Teachers here make it clear that bullying is not tolerated.	60%	29%	3%	1%	7%	87
	If I tell a teacher or oti bullying me, that person v			52%	34	% 7% (	N=87)
		will do someth	ning to help. ¯	52% 38%	35%		(N=87) (N=88)
	bullying me, that person v	will do someth	llying is not tolerated.			17% 9% (	•
	bullying me, that person v Students here make it	will do someth	llying is not tolerated.	38%		17% 9% (	N=88)
	bullying me, that person v Students here make it	will do someth	llying is not tolerated.	38% 60%		17% 9% (	N=88) N=87)



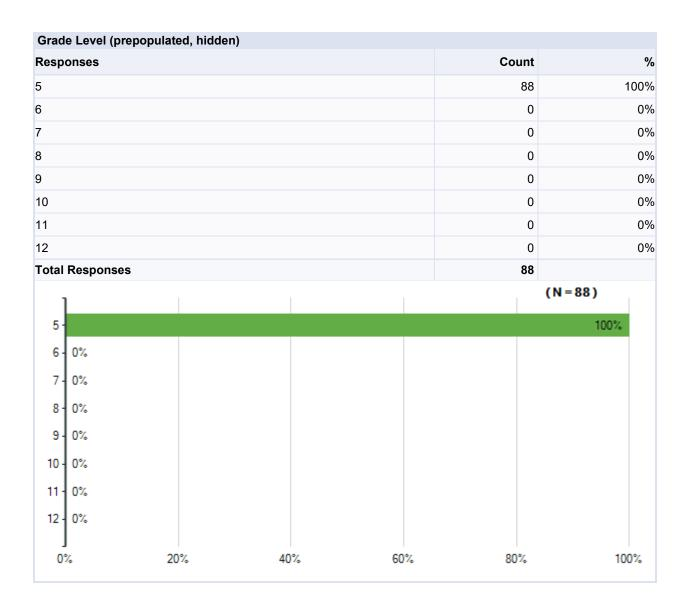


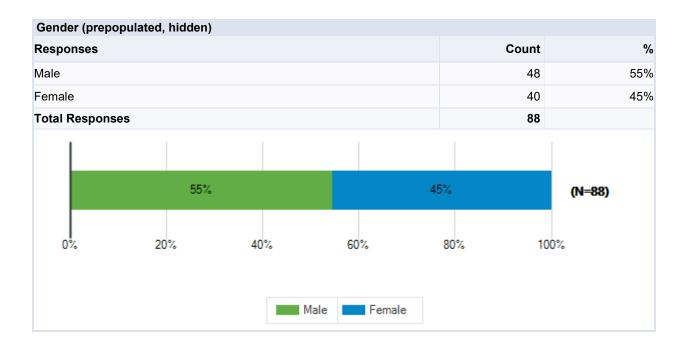


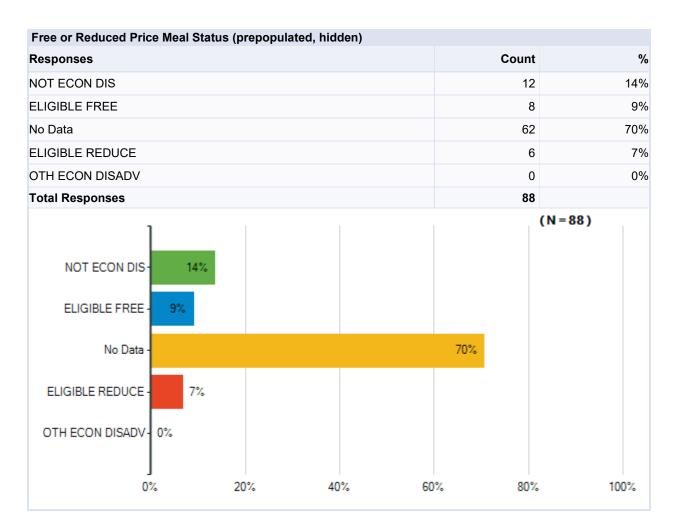


#### **Overall Perceptions of Equity** Thinking about Lamar CISD, how strongly do you agree or disagree with each of the following statements? Strongly Strongly **Total** Agree Disagree **Don't Know** Agree Disagree Responses 2 33 35 17 1 All students have equitable (a) access and opportunity to 88 38% 2% 40% 1% 19% succeed. 2 35 28 0 23 The district distributes (b) resources equitably to all 88 40% 32% 0% 2% 26% schools in the district. The campus equitably 35 32 1 0 18 represents students and (c) families of diverse 86 41% 37% 1% 0% 21% backgrounds. 33 22 2 1 29 (d) Curriculum materials are culturally diverse. 87 38% 25% 2% 1% 33% All students have equitable access and opportunity to 38% 40% 19% (N=88) succeed. The district distributes resources equitably to all 40% 26% (N=88)schools in the district. The campus equitably represents students and families 41% 37% 21% (N=86)of diverse backgrounds. Curriculum materials are culturally diverse. -38% 33% (N=87)0% 20% 40% 60% 80% 100% Agree Strongly Agree Disagree Strongly Disagree Don't Know

#### **Culture and Climate** Thinking about your school, how strongly do you agree or disagree with each of the following statements? Strongly Strongly Agree Disagree **Don't Know** Agree Disagree Responses 46 28 0 0 14 School leaders and staff at (a) my school are welcoming to 88 0% 52% 32% 0% 16% families of all cultures. School leaders and staff at 27 0 41 1 18 my school are welcoming to 87 families of all economic 47% 31% 1% 0% 21% backgrounds. School leaders and staff at 44 25 0 0 19 my school are welcoming to (c) families of all 88 50% 0% 0% 22% 28% races/ethnicities. 46 26 0 0 14 School leaders and staff at (d) my school are welcoming to 86 53% 30% 0% 0% 16% families of all religions. School leaders and staff at 43 24 1 1 19 my school are welcoming to 88 families who speak 49% 27% 1% 1% 22% languages other than English. School leaders and staff at my school are welcoming to 52% 32% 16% (N=88)families of all cultures. School leaders and staff at my school are welcoming to 47% 31% 21% (N=87)families of all economic backgrounds. School leaders and staff at my school are welcoming to 50% 28% 22% (N=88)families of all races/ethnicities. School leaders and staff at my school are welcoming to 53% 30% 16% (N=86)families of all religions. School leaders and staff at my school are welcoming to 49% 22% (N=88)families who speak languages other than English. 0% 20% 40% 60% 80% 100% Strongly Agree Agree Disagree Strongly Disagree







Language Spoken at Home(prepopulated, hidden) Responses	Count	%
AFRIKAANS	0	0%
AKAN	0	0%
ALBANIAN, TOSK	0	0%
AMHARIC	0	0%
ARABIC	3	3%
BALINESE	0	0%
BENGALI	0	0%
BOSNIAN	0	0%
BURMESE	0	0%
CAMBODIAN	0	0%
CANTONESE	0	0%
CEBUANO	0	0%
CHAOCHOW/TEOCHIU	0	0%
CHINESE	0	0%
CROATIAN	0	0%
CROW	0	0%
CZECH	0	0%
EFIK	0	0%
ENGLISH	65	74%
ESKIMO	0	0%
ESTONIAN	0	0%
ETHIOPIC	0	0%
EWE	0	0%
FARSI	1	1%
FINNISH	0	0%
FRENCH	1	1%
FUKIEN/HOKKIEN	0	0%
GERMAN	0	0%
GUJARATI	0	0%
HAINANESE	0	0%
HAITIAN-CREOLE	0	0%
HAKKA	0	0%
HAUSA	0	0%
HEBREW	0	0%
HINDI	0	0%
HUNGARIAN	0	0%
IBO/IGBO	0	0%
ILONGGO	0	0%

22 25 diffiate but vey for betweenes		
INDONESIAN	0	0%
ITALIAN	0	0%
JAPANESE	0	0%
KACHE	0	0%
KONKANI	0	0%
KOREAN	0	0%
KRIO	0	0%
KURDISH	0	0%
LAOTIAN	0	0%
LINGALA	0	0%
LITHUANIAN	0	0%
LUGANDA	0	0%
MALAY	0	0%
MALAYALAM	0	0%
MANDARIN	1	1%
MANDE	0	0%
MARATHI	0	0%
NATIVE AMERICAN LANGUAGES	0	0%
NEPALI	0	0%
NORWEGIAN	0	0%
No Data	0	0%
ORIYA	1	1%
OTHER LANGUAGES	0	0%
PANJABI	0	0%
PASHTO	0	0%
PILIPINO	0	0%
POLISH	0	0%
PORTUGUESE	1	1%
RUSSIAN	1	1%
SAMOAN	0	0%
SERBIAN	0	0%
SHANGHAI	0	0%
SHONA	0	0%
SIKKIMESE	0	0%
SINDHI	0	0%
SINHALESE	0	0%
SOMALI	0	0%
SOTHO	0	0%
SPANISH	8	9%
SWAHILI	0	0%
SWEDISH	0	0%

TAIWANESE/FORMOSAN/MIN NAN	0	0%
TAMIL	0	0%
TELUGU	2	2%
THAI	1	1%
TIBETAN	0	0%
TIGRINYA	0	0%
TIWA	0	0%
TURKISH	0	0%
UKRAINIAN	0	0%
URDU	0	0%
VIETNAMESE	2	2%
YORUBA	1	1%
Total Responses	88	

